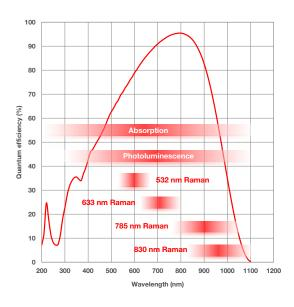
30 x 3.8 mm / 2000 x 256 pixel NIR Spectroscopy CCD







Features and Benefits

- Low dark current 10x better than Back-Illuminated Deep-Depletion NIMO sensors, best SNR in the NIR
- Peak QE up to 95%
 Best detection capability in the NIR
- 15 μm pixels Ideal for high resolution spectroscopy
- 30 mm wide sensor
 Superior simultaneous band-pass capture
- Fringe suppression technology as standard Optical etalonning virtually eliminated
- TE cooling down to -95°C Critical for elimination of dark current detection limit - no inconvenience associated with LN₂
- Ultravac^{™•1}

Critical for sustained vacuum integrity and to maintain unequalled cooling and QE performance year after year

USB 2.0 connection

Ideal for laptop operation Seamless operation alongside USB-based Shamrock spectrograph family

- Compact and rugged platform
 Ideal for OEM integration & laboratory setups
- Solis software for Spectroscopy
 Comprehensive, user-friendly interface for
 simultaneous detector & spectrograph control
- Software Development Kit (SDK)
 Ease of control integration into complex setups: Matlab, Labview, Visual Basic or C/C++

The most sensitive NIR CCD platform on the market

Andor's new iDus 416 platform boasts a unique combination of very low dark noise and very high QE, offering unrivalled sensitivity in the near-infrared. This makes it the ideal detector for NIR Raman and Photoluminescence, reducing greatly acquisition times and removing the need for inconvenient LN_{2} cooling.

The unique 2000 x 256, 15 μ m pixel array allows extended, broadband and high resolution spectral acquisition, while the fringe suppression technology virtually eliminates the optical etalonning at the higher wavelengths.

With its compact form factor and USB 2.0 connectivity, the iDus 416 can be seamlessly integrated to Shamrock USB 2.0 spectrographs and controlled from a laptop. Andor's UltraVac[™] technology carries a unique track record when it comes to performance and reliability, maintaining superb performance year after year for both Research users and industrial integrators.

Specifications Summary

Active pixels	2000 x 256
Pixel size (W x H)	15 x 15 μm
Image area	30 x 3.8 mm
Register well depth (typical)	300,000 e ⁻
Maximum cooling	-95°C
Maximum spectra per sec	30
Read noise	As low as 4 e ⁻
Dark current	As low as 0.0006 e ⁻ /pixel/sec



Key Specifications •2

Model number	DV416A-LDC-DD	DU416A-LDC-DD	
Sensor options	LDC-DD: Back-Illuminated CCD, Deep-Depletion with anti-fringing, low dark current		
Active pixels *3	2000 x 256		
Pixel size	15 x 15 μm		
Image area	30 x 3.8 mm with 100% fill factor		
Minimum temperatures *4 Air cooled Coolant recirculator Coolant chiller, coolant @ 10 °C, 0.75 l/min Dark Current e ⁻ /pixel/sec @ max cooling	-55°C -65°C -70°C 0.025	-80°C -90°C -95°C 0.0006	
Max spectra per second *5	30 (Full Vertical Binning)		
System window type	Fused silica window, 'VIS-NIR Enhanced', wedged (AR coated on both sides, optimized at 900 nm) Other broadband UV-NIR options available on request.		
Blemish specifications	Grade 1 sensor from supplier. Camera blemishes as defined by Andor Grade A http://www.andor.com/learning-academy/ccd-blemishes-and-non-uniformities-black-pixels-and-hot-pixels-on-a-ccd-sensor		

Advanced Specifications *2

Image well depth	150,000 e ⁻		
Register well depth	300,000 e ⁻		
Read noise (e [.]) * ⁶	33 kHz 4	50 kHz 4.5	100 kHz 5
Sensitivity (e ⁻ /count)	33 kHz	50 kHz	100 kHz
Pre-amplifier Gain PAG 0	0.7	1.5	5.0
Pre-amplifier Gain PAG 1	-	0.85	3.4
Linearity *7	Better than 99%		
Digitization	16 bit		
Vertical clock speed *8	32 and 64 µs (software selectable)		

Have you found what you are looking for?

Need a larger sensor for multi-track spectroscopy? The iDus 420 series is available with 26.6 x 6.6 mm format and 1024 x 255 pixels.

Need to work further into the NIR? The iDus InGaAs series, with up to 1024 pixel linear array with transmission to 2.2 µm. **Need a faster or more sensitive CCD?** The Newton series offers over 1,600 spectra per second and EM technology. **Need more UV sensitivity?** The iDus 420 offers a range of UV optimized sensors.

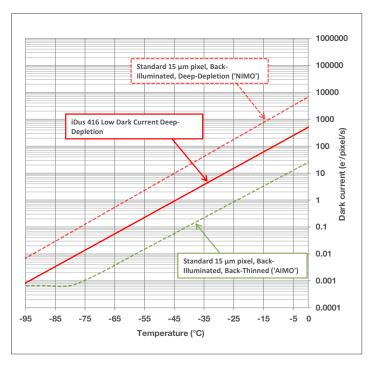
Need a customized version? Please contact us to discuss our Customer Special Request options.

The iDus series combines seamlessly with Andor's research grade Shamrock Czerny-Turner spectrographs.

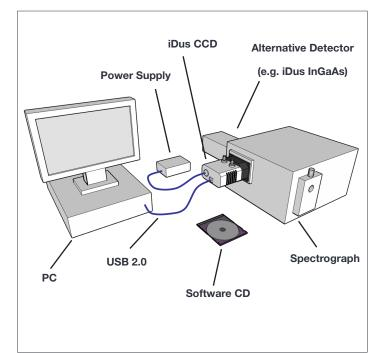
iDus 416 Series 30 x 3.8 mm / 2000 x 256 pixel NIR Spectroscopy CCD



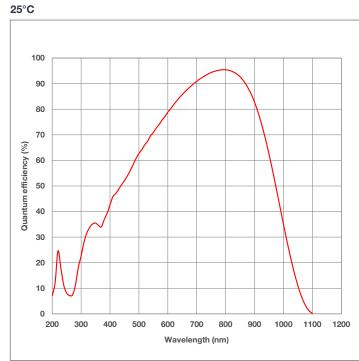
Dark Current "



Typical Setup

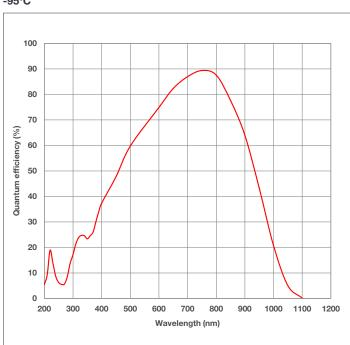


Quantum Efficiency Curves ^{•10}



Quantum Efficiency Curves ¹⁰

-95°C



Customizable & Flexible

For industrial applications, the iDus 416 offers various levels of customization based around the following:

- Lockable USB
- Alternative water connections (90 degrees)
- · Chassis mounting options

Please contact us to discuss your specific requirements.

iDus 416 Series 30 x 3.8 mm / 2000 x 256 pixel NIR Spectroscopy CCD



Creating the Optimum Product for you



416A-LDC-DD

example shown

Step 1.	Choose the cooling option	
A the	Description	Code
	Standard cooling: (Air cooled : -55°C, Coolant recirculator: -65°C, Coolant chiller, coolant @ 10°C, 0.75 l/min: -70°C)	DV
	Deep cooling: (Air cooled: -80°C, Coolant recirculator: -90°C, Coolant chiller, coolant @ 10°C, 0.75 l/min: : -95°C)	DU
Cooling		00

Step 2. Select an alternative camera window (optional)

Camera Window

The standard window has been selected to satisfy most applications. However, other options are available. The alternative camera window code must be specified at time of ordering.

To view and select other window options please refer to the 'Camera Windows Supplementary Specification Sheet' which gives the transmission characteristics, product codes and procedure for entering the order. Further detailed information on the windows can be found in the Technical note - 'Camera Windows: Optimizing for Different Spectral Regions'.

Step 3.	Select the required accessories and adapters	
	Description	Order Code
	Coolant re-circulator for enhanced cooling performance	XW-RECR
	Oasis 160 Ultra Compact Chiller Unit (tubing to be ordered separately)	ACC-XW-CHIL-160
	6 mm tubing option for ACC-XW-CHIL-160	ACC-6MM-TUBING-2xxxxM
C-mount lens adaptor F-mount lens adaptor		LM-C
		LM-NIKON-F
Accessories & Adapters	Nikon F-mount lens adaptor with shutter	LMS-NIKON-F-NS25B
	Shutter Driver for NS25B Bistable Shutter (not needed for Shamrock spectrographs)	ACC-SD-VDM1000
	Bistable Shutter, Standalone (not needed for Shamrock spectrographs)	ACC-SHT-NS25B

Spectrograph Compatibility

The iDus series is fully compatible with Andor's Shamrock spectrograph (163 - 750 nm focal lengths) family. Spectrograph mounting flanges and software control are available for a wide variety of 3rd party spectrographs including McPherson (including 1 m and greater focal length option), JY/Horiba (excluding USB models), PI/Acton, Chromex/Bruker, Oriel/Newport, Photon Design, Dongwoo, Bentham, Solar TII and others.

Step 4. Select the required software

The iDus requires at least one of the following software options:



Solis for Spectroscopy A 32-bit and fully 64-bit enabled application for Windows (7, 8 and 10) offering rich functionality for data acquisition and processing. AndorBasic provides macro language control of data acquisition, processing, display and export. Control of Andor Shamrock spectrographs and a very wide range of 3rd party spectrographs is also available, see list below.

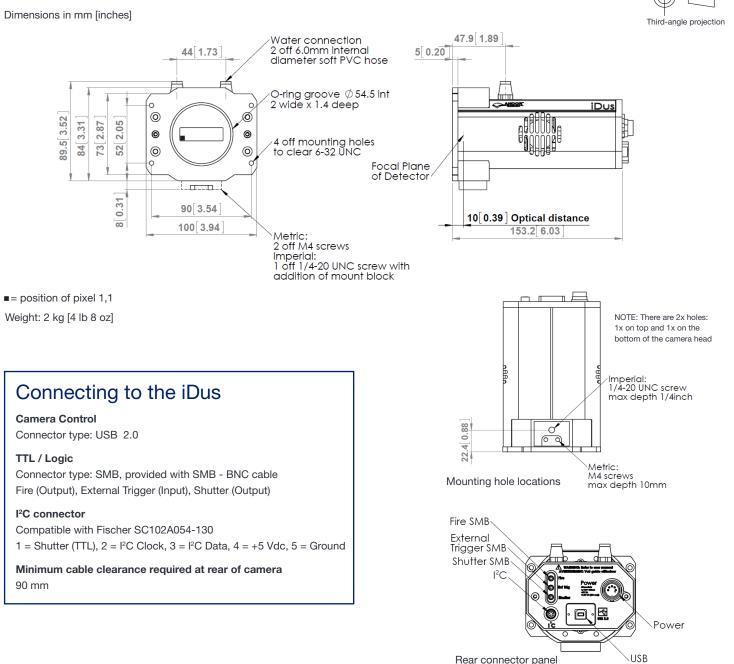
Software

Andor SDK A software development kit that allows you to control the Andor range of cameras from your own application. Available as 32 and 64-bit libraries for Windows (7, 8 and 10) and Linux. Compatible with C/C++, C#, Delphi, VB6, VB.NET, LabVIEW and Matlab.

30 x 3.8 mm / 2000 x 256 pixel NIR Spectroscopy CCD



Product Drawings



Applications GuideDV 416DU 416Absorption/Transmittance/Reflection00Fluorescence & Luminescence (VIS)00Photoluminescence00Raman Spectroscopy (488, 514, 532, 633, 785, 830 nm)00Plasmonics00

o = Suitable

• = Optimum

30 x 3.8 mm / 2000 x 256 pixel NIR Spectroscopy CCD





Order Today

Need more information? At Andor we are committed to finding the correct solution for you. With a dedicated team of technical advisors, we are able to offer you one-to-one guidance and technical support on all Andor products. For a full listing of our local sales offices, please see: andor.com/contact

Our regional headquarters are:

Europe

Belfast, Northern Ireland Phone +44 (28) 9023 7126 Fax +44 (28) 9031 0792

North America

Concord, MA, USA Phone +1 (860) 290 9211 Fax +1 (860) 290 9566

Japan Tokyo Phone +81 (3) 6732 8968 Fax +81 (3) 6732 8939

China

Beijing Phone +86 (10) 8271 9066 Fax +86 (10) 8271 9055

Items shipped with your camera:

- 1x 2m BNC SMB conection cable
- 1x 3m USB 2.0 cable Type A to Type B
- 1x Set of Allen keys (7/64" & 3/32")
- 1x Power supply with mains cable
- 1x Quick launch guide
- 1x CD containing Andor user guides
- 1x Individual system performance booklet
- 1x CD containing either Solis software or SDK (if ordered)



Minimum Computer Requirements:

- 3.0 GHz single core or 2.4 GHz multi core processor
- 2 GB RAM
- 100 MB free hard disc to install software (at least 1 GB recommended for data spooling)
- USB 2.0 High Speed Host Controller capable of sustained rate of 40 MB/s
- Windows (7, 8 and 10) or Linux

FOOTNOTES: specifications are subject to change without notice

- 1. Assembled in a state-of-the-art facility, Andor's UltraVac[™] vacuum process combines a permanent hermetic vacuum seal (no o-rings), with a stringent protocol and proprietary materials to minimize outgassing. Outgassing is the release of trapped gases that would otherwise degrade cooling performance and potentially cause sensor failure.
- 2. Figures are typical unless otherwise stated.
- 3. Edge pixels may exhibit a partial response.
- 4. Minimum temperatures listed are typical values with ambient temperature of 25°C.
- 5. Based on a Horizontal Pixel Readout of 100 kHz and a vertical pixel shift of 32 µs.
- Readout Noise is for the entire system. It is a combination of CCD readout noise and A/D noise. Measurement is for Single Pixel readout with the CCD at a temperature of -50°C and minimum exposure time under dark conditions. Noise is measured at the highest available pre-amplifier gain for each speed.
- Linearity is measured from a plot of counts vs exposure time under constant photon flux up to the saturation point of the system.
- Vertical speeds are software selectable, and designed to give optimum Charge Transfer Efficiency (CTE) at 32 µs vertical pixel shift, some decrease in CTE may be observed at faster shift speeds.
- 9. The graph shows typical dark current level as a function of temperature. The dark current measurement is averaged over the CCD area excluding any regions of blemishes. The 'BR-DD NIMO' and 'BV' dark current curves are shown for comparison purposes only, and have been scaled to account for pixel size differences between the iDus 401 and iDus 416 sensors.
- 10. Quantum efficiency of the sensor as supplied by the sensor manufacturer.

Operating & Storage Conditions

- Operating Temperature: 0°C to 30°C ambient
- Relative Humidity: < 70% (non-condensing)
- Storage Temperature: -25°C to 50°C

Power Requirements

• 100 - 240 VAC, 50 - 60 Hz



Windows is a registered trademark of Microsoft Corporation. Labview is a registered trademark of National Instruments. Matlab is a registered trademark of The MathWorks Inc.