

Features and Benefits

- 0.8 to 2.2 μm Operating wavelength range
- Peak QE of > 70% High detector sensitivity
- TE cooling to -90°C •1 Negligible dark current without the inconvenience of LN₂
- UltraVac[™] ^{•2}
 Permanent vacuum integrity, critical for
 deep cooling and sensor performance
- Single window design
 Delivers maximum photon throughput
- 25 µm pixel width option Ideal for high-resolution NIR spectroscopy
- Simple USB 2.0 connection USB plug and play – no controller box. Inputs & Outputs: External Trigger, Fire and Shutter TTL readily accessible. I²C for the more adventurous user
- Software selectable output amplifiers Allows user to optimize operation with choice of High Dynamic Range (HDR) or High Sensitivity (HS) modes of operation
- Minimum exposure time of 1.4 µs Enables higher time-resolution and minimization of dark current contribution for applications with reasonable signal level
- Integrated in EPICS
 Platform is fully integrated into the EPICS
 control software

Andor's iDus InGaAs detector array for Spectroscopy

Andor's iDus InGaAs 2.2 array detector series provides the most optimized platform for Spectroscopy applications up to 2.2 µm. The TE-cooled, in-vacuum sensors reach cooling temperatures of -90°C where the best Signal-to-Noise ratio can be achieved. Indeed dark current will improve moderately below -90°C where scene black body radiation will dominate, while Quantum Efficiency of the sensor will be greatly impacted at these lower temperatures and lead to a lower Signal-to-Noise ratio.

Specifications Summary

Active pixels	512 or 1024
Pixel size (W x H)	25 x 250 or 50 x 250 μm
Pixel well depth (typical)	
High Dynamic Range mode High Sensitivity mode	170 Me ⁻ 5 Me ⁻
Maximum cooling *1	-90°C
Maximum spectra per sec	193
Read noise (typical)	580 e ⁻
Dark current (typical)	5 Me ⁻ /pixel/sec
Minimum exposure time	1.4 µs



Key Specifications •3

Model number	DU490A	DU491A	DU492A
Sensor options	512 pixels, 25 µm pitch	1024 pixels, 25 µm pitch	512 pixels, 50 µm pitch
Active pixels	512	1024	512
Pixel size	25 x 250	25 x 250	50 x 250
Cooler type	DU		
Wavelength range	800 nm - 2.2 μm		
Minimum exposure time *4	1.4 µs		
Minimum temperatures * ⁵ Air cooled Coolant chiller, coolant @ 16°C Coolant chiller, coolant @ 10°C, 0.75 I/min	-70°C -85°C -90°C		
Max spectra per second (100 kHz readout)	193	97	193
System window type	UV-grade fused silica, 'Broadband VUV-NIR', unwedged		
Digitization	16 bit		

Advanced Specifications •3

Dark current Me ⁻ /pixel/sec @ max cooling *6	5	5	12.2
Pixel well depth (Me ⁻) *7			
High Dynamic Range mode High Sensitivity mode		170 5	
Read noise (e ⁻) * ⁶			
High Sensitivity mode High Dynamic Range mode		580 8150	
Sensitivity (e-/count)			
High Dynamic Range mode High Sensitivity mode		2800 90	
Blemishes *9	≤10	≤20	≤ 10
Linearity		Better than 99%	
Insertion delay from external trigger		2.95 μs ± 0.1 μs	

Have you found what you are looking for?

Need better QE between 1 and 1.7 µm? The iDus InGaAs 1.7 µm series offer better than 85% Quantum Efficiency.

Need to work below 1 µm? The iDus 401, 416 & 420 series offer Deep Depletion NIR optimized sensors.

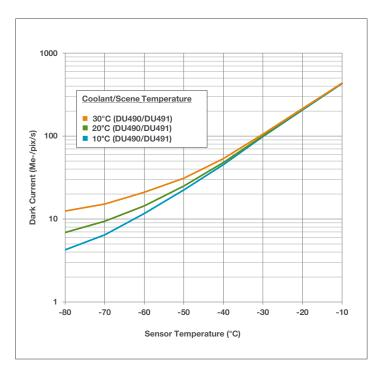
Need a customized version? Please contact us to discuss our Customer Special Request options.

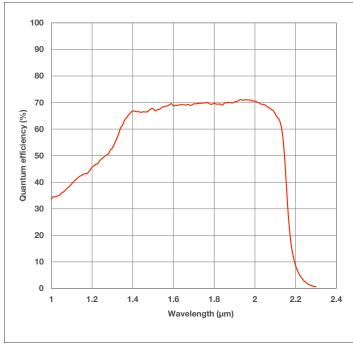
The iDus InGaAs series combines seamlessly with Andor's research grade Shamrock Czerny-Turner spectrographs. These instruments are available on request with gold or silver coated optics for optimized NIR operations.

20°C



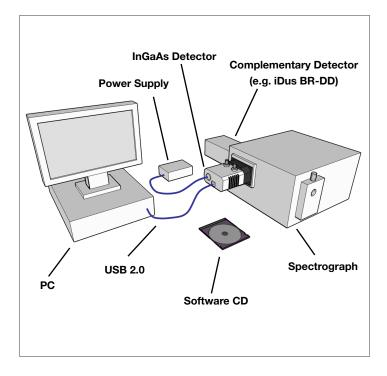
System Dark Current v Temperature "





Quantum Efficiency Curve "

Typical Setup





Creating the Optimum Product for you



Step 1.	Choose the sensor array size	
	Description	Code
	25 μm x 250 μm, 512 pixel array	490
	25 μm x 250 μm, 1024 pixel array	491
Array Size	50 µm x 250 µm, 512 pixel array	492

Step 2.

Select an alternative camera window (optional)



The standard window has been selected to satisfy most applications. However, other options are available. The alternative camera window code must be specified at time of ordering.

To view and select other window options please refer to the 'Camera Windows Supplementary Specification Sheet' which gives the transmission characteristics, product codes and procedure for entering the order. Further detailed information on the windows can be found in the Technical note - 'Camera Windows: Optimizing for Different Spectral Regions'.

Step 3. Select the required accessories and adapters Description Order Code **XW-RECR** Coolant re-circulator for enhanced cooling performance Oasis 160 Ultra Compact Chiller Unit (tubing to be ordered separately) ACC-XW-CHIL-160 6 mm tubing option for ACC-XW-CHIL-160 ACC-6MM-TUBING-2xxxxM SR-750 Adapter Flange for InGaAs detector. SR-ASZ-0033 SR-163 Adapter Flange for InGaAs detector SR1-ASZ-8044 Accessories & Shutter Driver for NS25B Bistable Shutter (not needed for Shamrock spectrographs) ACC-SD-VDM1000 Adapters Bistable Shutter, Standalone (not needed for Shamrock spectrographs) ACC-SHT-NS25B

Spectrograph Compatibility

The InGaAs series is fully compatible with Andor's Shamrock spectrograph (163 - 750 nm focal lengths) family. Shamrock spectrographs are supplied with AI/MgF, mirror coatings as standard, gold or silver optics are available on request. Spectrograph mounting flanges and software control are available for a wide variety of 3rd party spectrographs including, McPherson, JY/Horiba, Pl/Acton, Chromex/Bruker, Oriel/Newport, Photon Design, Dongwoo, Bentham, Solar TII and others.

Step 4. Select the required software

The InGaAs requires at least one of the following software options:

Solis for Spectroscopy A 32-bit and fully 64-bit enabled application for Windows (7, 8 and 10) offering rich functionality for data acquisition and processing. AndorBasic provides macro language control of data acquisition, processing, display and export. Control of Andor Shamrock spectrographs and a very wide range of 3rd party spectrographs is also available, see list below.

Software

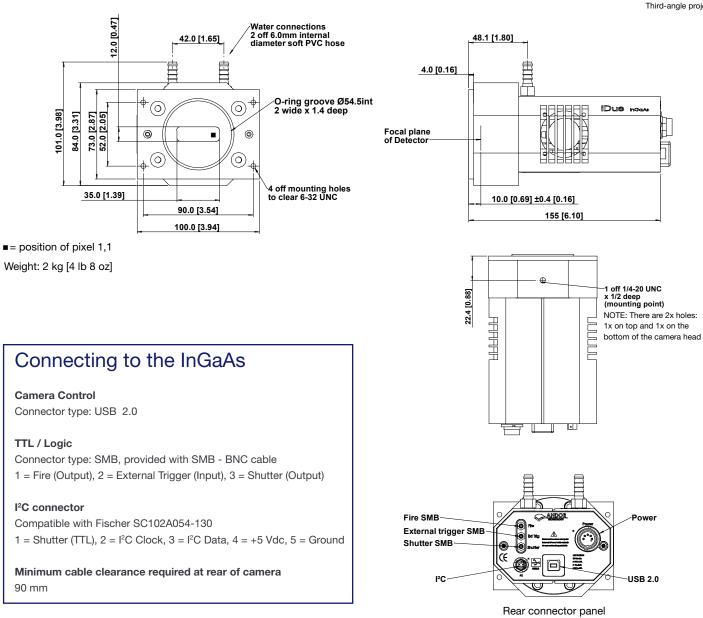
Andor SDK A software development kit that allows you to control the Andor range of cameras from your own application. Available as 32 and 64-bit libraries for Windows (7, 8 and 10) and Linux. Compatible with C/C++, C#, Delphi, VB6, VB.NET, LabVIEW and Matlab.



Product Drawings

Dimensions in mm [inches]





Applications Guide

NIR Absorption-Transmission-Reflection Spectroscopy	0	0	•
NIR Photoluminescence		0	•

DU490-2.2

DU491-2.2

o = Suitable

• = Optimum

DU492-2.2

iDus InGaAs 2.2 µm

800 nm - 2.2 μm Spectroscopy InGaAs PDA





Order Today

Need more information? At Andor we are committed to finding the correct solution for you. With a dedicated team of technical advisors, we are able to offer you one-to-one guidance and technical support on all Andor products. For a full listing of our local sales offices, please see: andor.com/contact

Our regional headquarters are:

Europe Belfast, Northern Ireland Phone +44 (28) 9023 7126 Fax +44 (28) 9031 0792

North America

Concord, MA, USA Phone +1 (860) 290 9211 Fax +1 (860) 290 9566 Japan Tokyo Phone +81 (3) 6732 8968 Fax +81 (3) 6732 8939

China

Beijing Phone +86 (10) 8271 9066 Fax +86 (10) 8271 9055

Items shipped with your camera:

1x 2m BNC - SMB conection cable

1x 3m USB 2.0 cable Type A to Type B

1x Set of Allen keys (7/64" & 3/32")

1x Power supply (PS-25) with mains cable 1x Quick launch guide

1x CD containing Andor user guides

- 1x Individual system performance booklet
- 1x CD containing either Solis software or SDK (if ordered)

FOOTNOTES: Specifications are subject to change without notice

- 1. Typically obtainable at ambient temperature of 20°C, coolant chillers operating with 10°C coolant @ 0.75 l/min.
- Assembled in a state-of-the-art facility, Andor's UltraVac[™] vacuum process combines a permanent hermetic vacuum seal (no o-rings), with a stringent protocol and proprietary materials to minimize outgassing. Outgassing is the release of trapped gases that would otherwise degrade cooling performance and potentially cause sensor failure.
- 3. Figures are typical unless otherwise stated.
- 4. The InGaAs sensor starts to 'open' to light up to approximately 1 µs before the rising edge of the Fire pulse. It then starts to 'close' to light up to 1 µs before the falling edge of Fire. This ensures that the camera is 100% responsive by the time the Fire pulse has risen and closed by the falling edge. These figures only need to be taken into account for extremely short exposures.
- 5. The standard PS-25 power supply is suitable for air cooling and deep cooling. Measured at ambient temperature of 20°C.
- 6. Measured using 16°C water and 16°C target/scene.
- 7. At exposures below 20 $\mu s,$ well depth will be reduced by approximately 1/3 of typical value stated.
- 8. Noise is measured on a single pixel.
- 9. Blemishes as stated by sensor manufacturer. For further information on blemish specifications refer to: <u>www.andor.com/learning-academy/ccd-blemishes-and-non-uniformities-black-pixels-and-hot-pixels-on-a-ccd-sensor</u>
- 10. The coolant temperature is also representative of the scene temperature that the camera is exposed to during these measurements.
- 11. Quantum efficiency of the sensor at 20°C as supplied by the sensor manufacturer.

The Business of Science*

Minimum Computer Requirements:

- 3.0 GHz single core or 2.4 GHz multi core processor
- 2 GB RAM
- 100 MB free hard disc to install software (at least 1 GB recommended for data spooling)
- USB 2.0 High Speed Host Controller capable of sustained rate of 40 MB/s
- Windows (7, 8 and 10) or Linux

Operating & Storage Conditions

- Operating (air cooling): 0°C to 20°C ambient
- Operating (deep cooling): 0°C to 30°C ambient
- Relative Humidity: < 70% (non-condensing)
- Storage Temperature: -25°C to 50°C

Power Requirements

• 100 - 240 VAC, 50 - 60 Hz



Windows is a registered trademark of Microsoft Corporation. Labview is a registered trademark of National Instruments. Matlab is a registered trademark of The MathWorks Inc.